

## ART PRINT TEMPLATES



#### FOR MORE DETAILS PLEASE VISIT:

aura-print.com/usa/custom-art-print-printing




#### WHY NOT LET US DESIGN YOUR ARTWORK?

If you're struggling for inspiration or simply time, we offer a fast and very competitive design service.







#### ARTWORK SPECIFICATIONS

Artwork to be supplied at no less than 300dpi at 100% scale. Supplied as PDF, JPEG or TIFF in CMYK color range. Please do not use any spot colors or any special colors.

#### DON'T STRUGGLE

If you're not 100% sure on how to design from this template we have designers in house who can create your design for you. It's well worth getting it right and having that extra peace of mind (You also get to put your feet up!).

BLEEC	ZONE
T1 :	*11.1

This area will be cut off your artwork. Make your background continue into this zone to allow for tolerances.

#### TRIM LIN

This is where we'll cut your design

#### SAFE ZOI

Keep all your details, logos, text, etc inside this zone. Not including your background.

#### **POSTCARD** PORTRAIT **4x6inch** (101.6x152.4mm)

#### **POSTCARD** LANDSCAPE **6x4inch** (152.4x101.6mm)

### **LONG POSTCARD** PORTRAIT **4x8inch** (101.6x203.2mm)

## **LONG POSTCARD** LANDSCAPE **8x4inch** (203.2x101.6mm)

#### **QUARTER LETTER** PORTRAIT **4.25x5.5inch** (107.95x139.7mm)

#### **QUARTER LETTER** LANDSCAPE **5.5x4.25inch** (139.7x107.95mm)

### **LARGE POSTCARD** PORTRAIT **5x7inch** (127x177.8mm)

### **LARGE POSTCARD** LANDSCAPE **7x5inch** (177.8x127mm)

### JUNIOR LEGAL PORTRAIT **5x8inch** (127x203.2mm)


## **JUNIOR LEGAL** LANDSCAPE **8x5inch** (203.2x127mm)

## **HALF LETTER** PORTRAIT **5.5x8.5inch** (139.7x215.9mm)

## **HALF LETTER** LANDSCAPE **8.5x5.5inch** (215.9x139.7mm)

,	_
GOVERNMENT LETTER PORTRAIT 8x10.5inch (203.2x266.7mm) Remember to hide or delete this layer.	
·	_


## GOVERNMENT LETTER LANDSCAPE 10.5x8inch (266.7x203.2mm) Remember to hide or delete this layer.





<b>GOVERNMENT LEGAL</b> PORTRAIT <b>8.5x13inch</b> (215.9x330.2mm) Remember to hide or delete this layer.		

GOVERNMENT LEGAL LANDSCAPE 13x8.5inch (330.2x215.9mm)
Remember to hide or delete this layer.



**LEGAL** LANDSCAPE **14x8.5inch** (355.6x215.9mm)

## **SQUARE 6x6inch** (152.4x152.4mm)

# **SQUARE 8.25x8.25inch** (209.55x209.55mm) Remember to hide or delete this layer.